


TWN4 Palon Compact M

Multi-frequency RFID module (LF/HF) with NFC and **BLE** support



TWN4 Palon Compact M (exemplary illustrations)

The RFID readers and modules of the TWN4 Palon Compact family support two RFID frequencies (125 kHz / 13.56 MHz), NFC and Bluetooth Low Energy (BLE). All devices are available with an NXP or LEGIC SM-4200 frontend and support a wide range of interfaces, for instance USB, RS-485 and, optionally, the OSDP protocol. A cost-optimized "light" variant with fewer interfaces and without BLE is also available. Although the readers are general-purpose devices, they are particularly appropriate for time attendance and access control. Depending on the intended application, the readers are available as modules for integration into a host device, as panel mount readers with IP65 protection or as in-wall readers with an IP54 protected housing.

Key features of the TWN4 Palon Compact M reader module include an optimized form factor for easy integration into any host device, the possibility to use many different interfaces, a powerful SDK for writing apps that are executed directly on the module and an integrated BLE module. Additionally, the module can read more than 60 RFID technologies from low (LF) and high frequency (HF) bands, including NFC. This gives the option to select as many of the technologies required instead of being forced to select just a few ones.

Special features:

- Possibility to read more than 60 RFID technologies
- Supports many interfaces, like USB, RS-485 and RS-232 (OSDP protocol optionally)
- Two RFID frequencies (125 kHz/13.56 MHz), NFC and BLE in a compact form factor for easy integration +
- Powerful SDK for writing apps which are executed directly on the module
- Firmware update in the field possible
- On-board 18 kB flash storage, e.g. for storing user accessible non-volatile data
- Supports transparent data exchange with RFID media
- CCID and PC/SC 2.01

















































TECHNICAL DATA

FREQUENCIES	125 kHz (LF) / 13.56 MHz (HF) / 2.4 GHz (BLE)
ANTENNAS	Integrated
	PCB board, twin stack: approx. 40.65 x 43.85 x 27.80 mm / 1.60 x 1.73 x 1.09 inch
DIMENSIONS (L X W X H)	Refer to the TWN4 Palon Technical Handbook (DevPack documentation) for tolerances
	Micro USB: 4.3 V – 5.5 V
POWER	Connector X1: 9.0 V — 30 V
	ES1/PS2 classified power source according to IEC 62368-1, short-circuit current < 8 A
CURRENT CONSUMPTION	Operating: 160 mA @ 12 V typically / Idle: 50 mA @ 12 V typ. / Peak: 250 mA @ 12 V typ.
	Operating: -25 °C up to +80 °C (-13 °F up to +176 °F)
TEMPERATURE RANGE	Storage: -40 °C up to +85 °C (-40 °F up to +185 °F)
RELATIVE HUMIDITY	5% to 95% non-condensing
DE LO AMBITE DIOTAMOS	LF and HF: up to 100 mm / 4 inch, depending on environment and transponder
READ/WRITE DISTANCE	BLE: up to several meters/feet
OPERATING MODES (USB)	USB keyboard emulation – USB virtual COM port – CCID / PC/SC 2.01
BLUETOOTH LOW ENERGY	BLE version 4.2 (upgradable)
MTBF	500,000 hours
WEIGHT	Approx. 25 g / 0.88 oz
SABOTAGE DETECTION	Infrared tamper detector, front facing
WIDE CONNECTOR	PCB terminal block, 8 positions, push-in spring connection for wires 0.2 to 0.5 mm ² /
WIRE CONNECTOR	AWG 24 to 20, tool-free cable wiring
DIP SWITCH	8 position DIP switch for RS-485: addressing, speed settings, line termination
	5 RGB LEDs, each individually programmable using the on-board Intelligent Peripheral
SIGNALING	Extension (IPE), for enhanced dynamic light concepts
	Acoustic loudspeaker
	Depending on the firmware version and installed options, ELATEC readers and modules can
SUPPORTED OPTIONS AND	support a wide range of RFID technologies. Please refer to the relevant ELATEC
TRANSPONDERS	transponder matrix (available at www.elatec-rfid.com/int/transponder-technology) for more
	information about the available options and RFID technologies supported by the product.
OS SUPPORT	Windows 7 (32-/64-bit) and higher versions, Linux, Android ¹⁾ , iOS ¹⁾ , MAC OS X ¹⁾
PERIPHERAL INTERFACES	Micro USB, RS-485, OSDP ¹⁾ , RS-232 (RX/TX), 1 SAM slot for ID-000 card format, output 5V:
TEHH HEHAL HVIEHLAGES	Wiegand D0/D1, Clock/Data
TRANSMISSION SPEED	USB full speed (12 Mbit/s), RS-232: up to 115,200 baud, HF Air: up to 848 kbit/s,
THANOIVIIOOION OF LED	BLE Air: up to 100 kbit/s, RS-485: up to 38,400 baud
CERTIFICATION NAME	TWN4 Palon Compact M
CERTIFICATIONS	Non-exhaustive list ²⁾ :
OLITHIOA HONO	CE/RED, FCC, IC, TAA compliant, REACH and RoHS-III compliant
	T4W2-F01C7 Standard reader module
ORDER CODES	T4W2-F01C7-P Reader module with P option
	T4W2-F01C7-PI Reader module with PI options

¹⁾On request

ACCESSORIES

CABLES	DIEC	ELATEC RFID modules can be delivered with additional cables. Refer to the data sheet
	DLLS	Cables for ELATEC devices for detailed information.

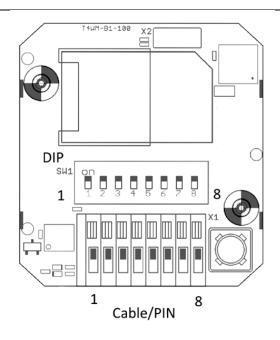
²The product has been certified for use in many countries and regions. Contact your Sales representative for detailed information about all certifications and approvals granted to the product.



CONNECTOR ASSIGNMENT

DIP	ASSIGNMENT
1	RS-485 address 0 LSB
2	RS-485 address 1
3	RS-485 address 2
4	RS-485 address 3 MSB
5	RS-485 BIAS on/off
6	RS-485 speed 0
7	RS-485 speed 1
8	RS-485 termination 120 Ohm on/off

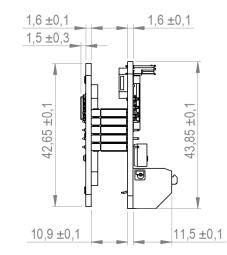
PIN	ASSIGNMENT
1	RS-232 RX
2	RS-232 TX
3	RS-485 A
4	RS-485 B
5	TTL Wiegand D0 or DATA
6	TTL Wiegand D1 or CLOCK
7	VIN 9 – 30 Volt
8	GND



Drawing / rear view PCB

Firmware may change the assignment of the DIP switch. Please refer to the TWN4 Palon manual. For RS-232, Wiegand, Clock/Data the DIP switch is not used.

40,65 ±0,1 39,45 ±0,1



Drawing / front and side view PCB (All measures in mm)

ELATEC GmbH Zeppelinstr. 1 82178 Puchheim Germany P +49 89 552 9961 0 F +49 89 552 9961 129 E-Mail: info-rfid@elatec.com Website: elatec.com

ELATEC Systems GmbH Schwieberdinger Str. 44 71636 Ludwigsburg Germany P +49 7141 309736 0

E-Mail: info-rfid@elatec.com Website: elatec.com ELATEC Inc.

1995 SW Martin Hwy
Palm City ◆ FL 34990
USA
P +1 772 210 2263
F +1 772 382 3749
E-Mail: americas-info@elatec.com

ELATEC Technology (Shenzhen) LLC 918, Main Building, Tian An Cyber Times Tower, No. 6, Tairan Fourth Road, Tian 'an Community, Shatou Neighborhood

Futian District • Shenzhen • China P/F +86 755 2394 6014 E-Mail: apac-info@elatec.com

Website: elatec.com

ELATEC reserves the right to change any information or data in this document without prior notice. ELATEC declines all responsibility for the use of this product with any other specification but the one mentioned above. Any additional requirement for a specific customer application has to be validated by the customer themselves at their own responsibility. Where application information is given, it is only advisory and does not form part of the specification. Disclaimer: All names used in this document are registered trademarks of their respective owners.

Website: elatec.com